### **Firebird and RAID**

### Choosing the right RAID configuration for Firebird.

### Paul Reeves IBPhoenix

### mail: preeves@ibphoenix.com



### **Introduction**

Disc drives have become so cheap that implementing RAID for a firebird server is now very affordable.



# **Intended Audience**

- It is hard enough to sell clients your application, never mind get them to invest in a suitable server.
- Your clients don't have much of an in-house IT dept.
- Your Sys Admins don't see why you need a dedicated RAID array for your departmental server.

### **Unintended Audience**

 If you are working for a company that can afford a million dollar SAN this talk may not be much use to you.



### The focus of this talk

- Primarily looking at the day to day performance issues that underly RAID
- Data recovery is not really considered.
  However data recovery is heavily impacted by choice of RAID.



### What is RAID?

### **Redundant Array of Inexpensive Discs**

- Redundant if one disc fails the system continues.
- Array Discs grouped together bring better performance.
- Inexpensive Many cheap discs combined can work bet-

ter than more expensive discs.



# **RAID is NOT**

- An alternative backup strategy
- RAID exists to overcome disc failure, not

data corruption.

 Data corruption is copied to all discs so always make sure you make backups.



# **Redundancy has a price**

- All RAID implementations require writing to more than one disc.
- Database updates can actually become slower (in extreme cases).



# Forget about the fancy RAID names

There are just two basic types of RAID configuration

- Mirrored
- Parity

And there is two types of No RAID at all

- JBOD
- Disc striping (concatenating) RAID 0



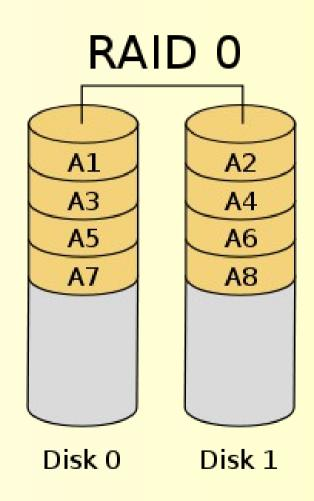


- Just a Bunch Of Discs
- Where would we be without acronyms?



# RAID 0

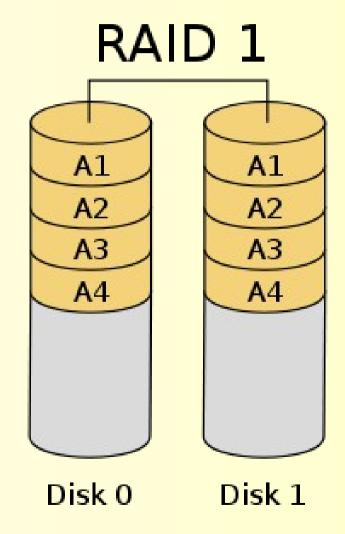
- Good for creating very large discs
- A disaster waiting to happen.
- Not much use for database storage.
- Becomes very useful when combined with other RAID levels.





### **Mirrored RAID**

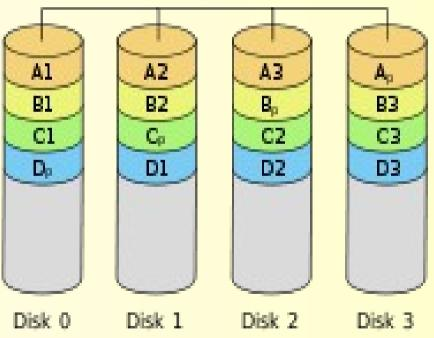
- Maintain identical data on two or more discs
- Each disc in the array requires a write.
- Usually implemented as RAID 1 or RAID 10





# **Parity RAID**

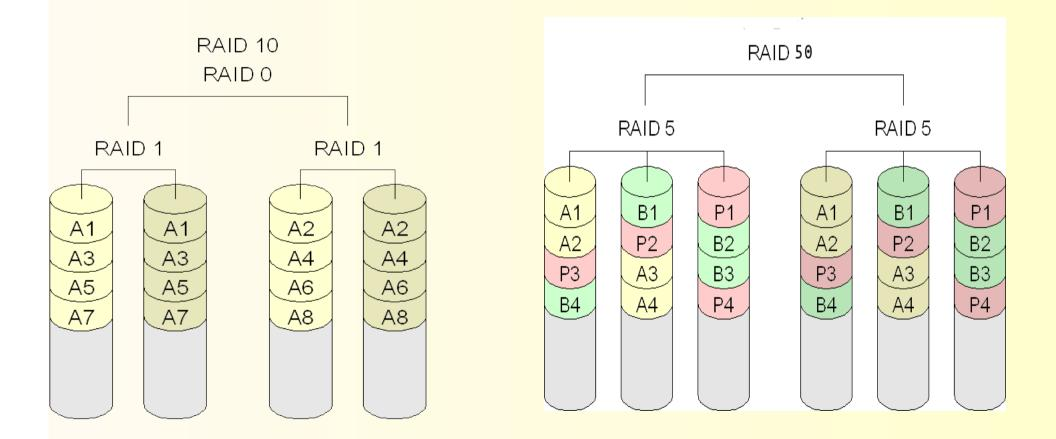
- Writes data blocks on every N discs -1 plus parity block(s).
- Distribution of data and parity blocks is evenly distributed across all discs.
   RAID 5
- All discs in array must be written to.
- Calculating parity costs read I/O.



Usually implemented as
 RAID 5, RAID 50, RAID 6 or RAID 60.
 IBPhoenix

# **Combining RAID levels.**

 Two or more arrays are concatenated to make a larger array.





Choosing the correct RAID level Calculating Hard Disc performance

IOPS – Input / Output Operations Per Second

For hard drives we first need to calculate average latency:

We then take the average seek time for the drive and derive the IOPS:

IOPS = 1000 / (avg latency + avg seek)



# A rough guide to IOPS for different disc speeds

Manufacturers don't always provide full specifica-

tions but we can make a good guess.

RPM	Avg Latency	Avg Read Seek	RIOPS	Avg Write Seek	WIOPS
5,400	5.56	9.40	66	10.50	62
7,200	4.17	8.50	79	9.50	73
10,000	3.00	3.80	147	4.40	135
15,000	2.00	3.50	182	4.00	167



# What does IOPS really mean?

- IOPS is a theoretical value.
- As such it has no relation to actual data throughput.
- IOPS indicates the maximum number of times per second that a drive could randomly read or write to a disc.



# Random and Sequential Access - not what they seem

- Sequential access is almost non-existent on a server if more than one process is accessing the disc
- Random is rarely random usually several blocks can be written in a single I/O.



# **The Write Penalty**

RAID Level	Min. No. Disks	Write Penalty	Comment
JBOD / RAID 0	1	1	One disc. One write.
RAID 1	2	2	Write penalty is directly related to the number of disks in the mirror. For three disks the penalty is 3.
RAID 5	3	4	Every write requires a read of the data block in the stripe, a read of the existing parity block then the actual write of the updated data block and parity block.
RAID 6	4	6	As for RAID 5 except extra parity block requires an additional read and write



# **Calculating RAID performance**

There is a simple formula:

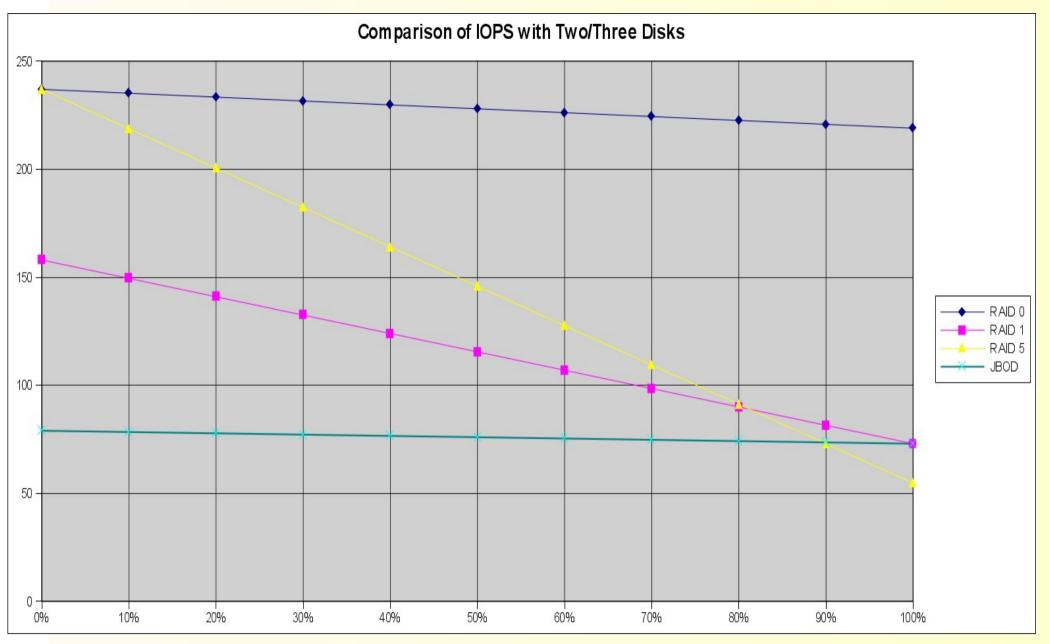
((DISK\_WIOPS \* NO\_DISCS \* %WRITES) /WRITE\_PENALTY)

+ ( DISK\_RIOPS \* NO\_DISCS \* %READS )

= Theoretical maximum random IOPS for a given array.



### Using Two or Three Discs in a RAID

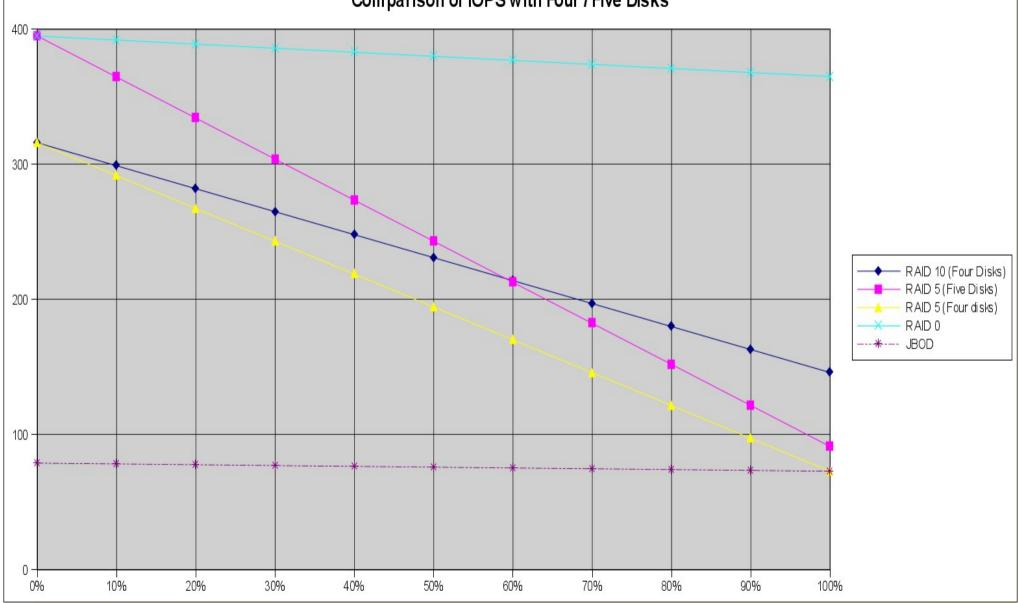


Here we compare a two disk RAID 1 array to a three disk RAID 5 array. RAID 5 manages to maintain a performance advantage.



### Four Disc RAID configurations

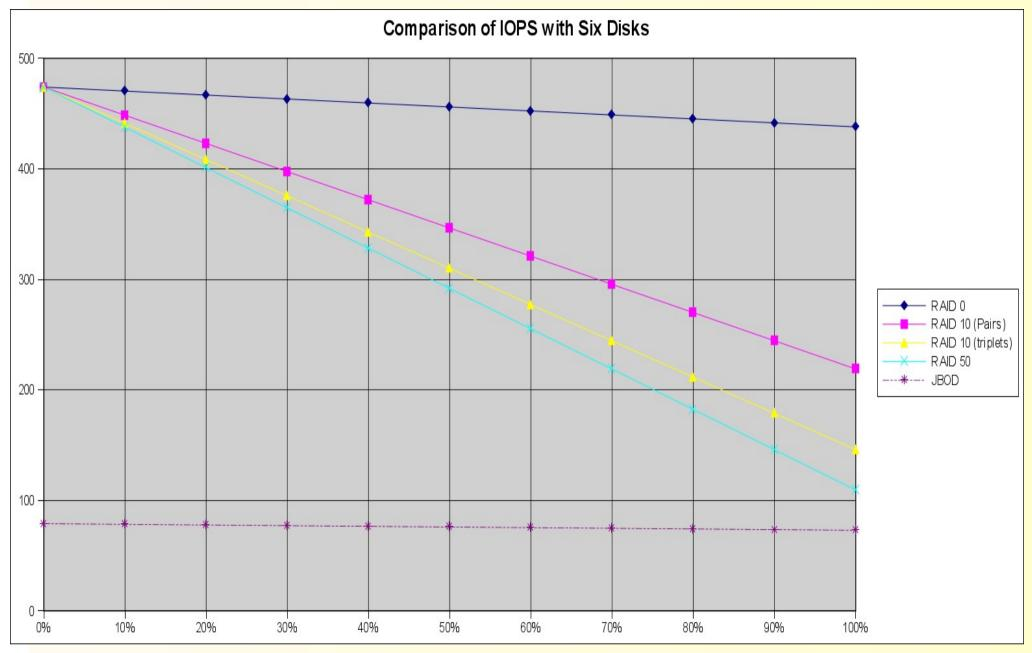
Comparison of IOPS with Four / Five Disks



Here we compare a four disk RAID 10 array to a five disk RAID 5 array. RAID 5 works better, as long as the reads are light.



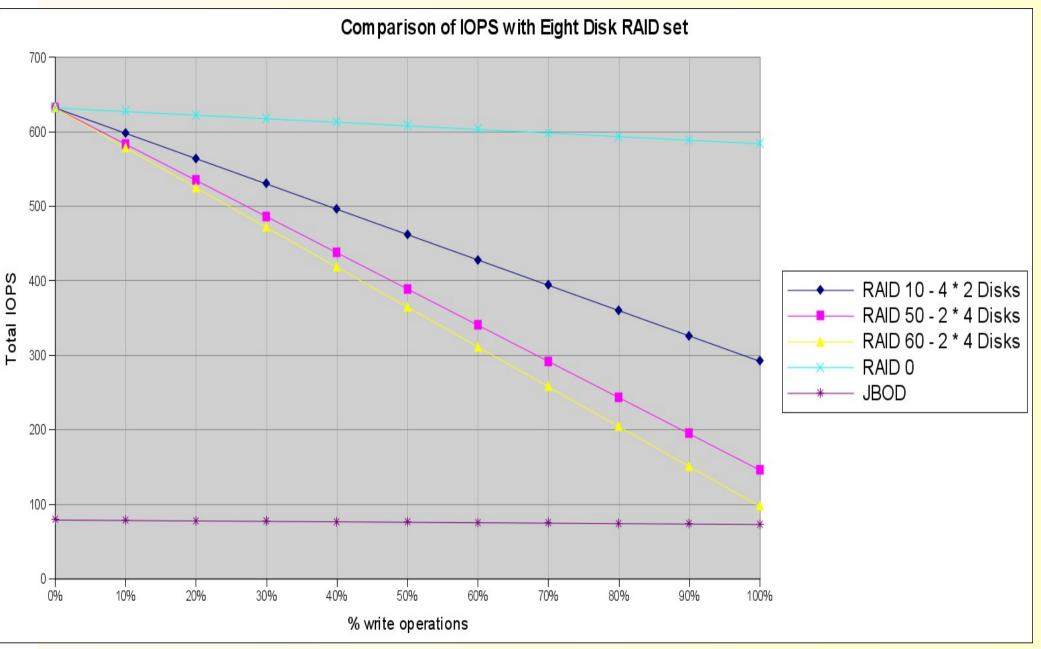
### Six Disc RAID configurations



A six disk array of RAID 10 consistently outperforms a six disk array of RAID 50



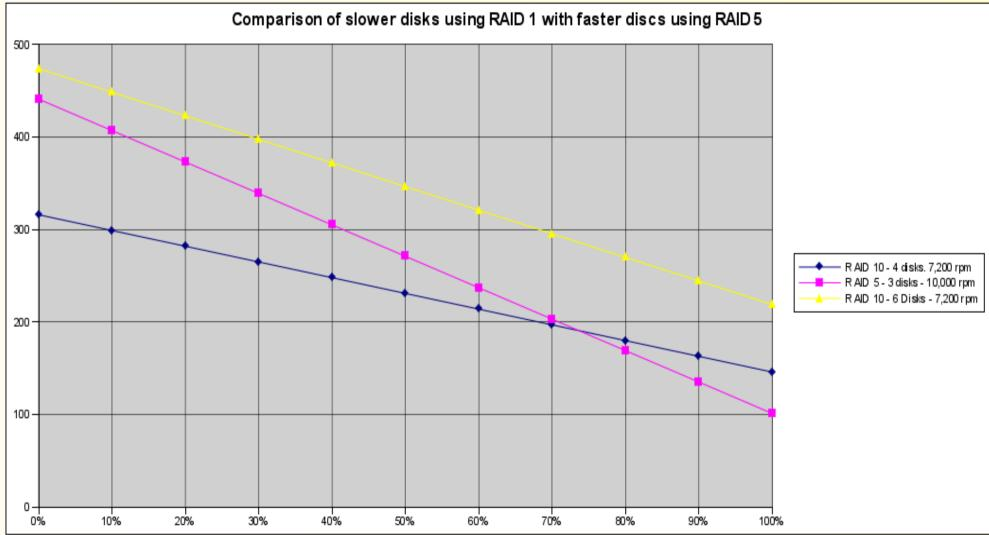
### **Eight Disc RAID configurations**



8 disk RAID 10 outperforms all other 8 disk RAID configurations



# Can slower discs be better value than faster discs?



Here we compare a four and six disk RAID 10 arrays using cheaper 7,200 rpm discs with a three disk RAID 5 array of 10,000 rpm.



# **Summary of Theory**

- Adding discs increases available IOPS.
- The Write Penalty is real.
- Write intensive applications always benefit from Mirrored RAID.
- For a given number of discs Mirrored RAID will always outperform Parity RAID in Random I/O unless the database is read only.



### So much for theory.

What about reality?



#### First, you need a RAID Controller

- Firmware based RAID controllers
- Software based RAID controllers
- Hardware based RAID controllers



#### Firmware RAID

- AKA Fake RAID or Bios RAID.
- Usually built into Motherboard or on cheap disc controller cards.
- Not easily portable in the event of failure.
- Requires CPU and RAM from host.
- It brings the benefit of configuration in the bios.
  By extension, this allows the O/S to boot from the RAID.
  But it also renders remote recovery a problem.



### Software RAID

- Part of the O/S
- No special hardware required
- Requires CPU and RAM from Host.
- No Vendor Lock-in.
- Portable if Host fails just pop the discs into another computer.
- Linux implementation rich in functionality aims to provide top class RAID support.
- No BBU



### Hardware RAID

- CPU independent
- Built-in cache
- Battery backup of cache
- Ease of configuration
- Multi-platform client GUI (HP, IBM?)
- Disc monitoring
- Hot spares
- Hot swapping
- Vendor lock-in.



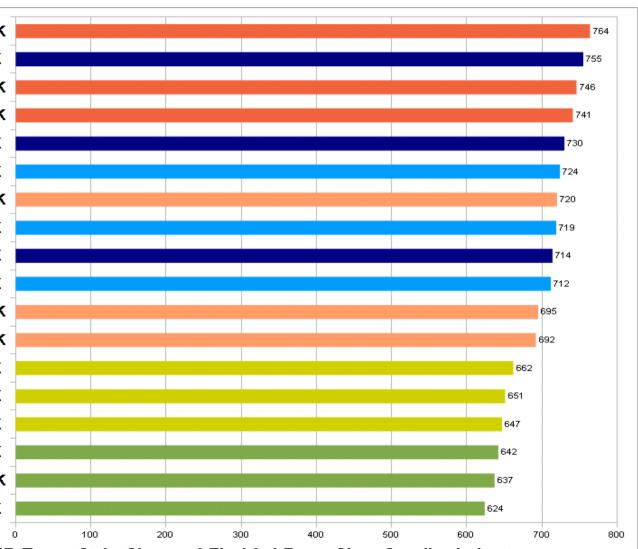
#### A word about Stripe/Strip size

- What is it?
- Does it affect RAID choice?
- Does it affect FB page size?



### RAID, Strip and Page Size

Raid 5 Strip 8 Page 4K Raid 5 Strip 8 Page 8K Raid 5 Strip 16 Page 4K Raid 5 Strip 256 Page 4K Raid 5 Strip 16 Page 8K Raid 10 Strip 256 Page 8K Raid 10 Strip 256 Page 4K Raid 10 Strip 8 Page 8K Raid 5 Strip 256 Page 8K Raid 10 Strip 16 Page 8K Raid 10 Strip 8 Page 4K Raid 10 Strip 16 Page 4K Raid 5 Strip 256 Page 16K Raid 5 Strip 16 Page 16K Raid 5 Strip 8 Page 16K Raid 10 Strip 8 Page 16K Raid 10 Strip 256 Page 16K Raid 10 Strip 16 Page 16K



DB Restore based on RAID Type, Strip Size and Firebird Page Size. Smaller is better.

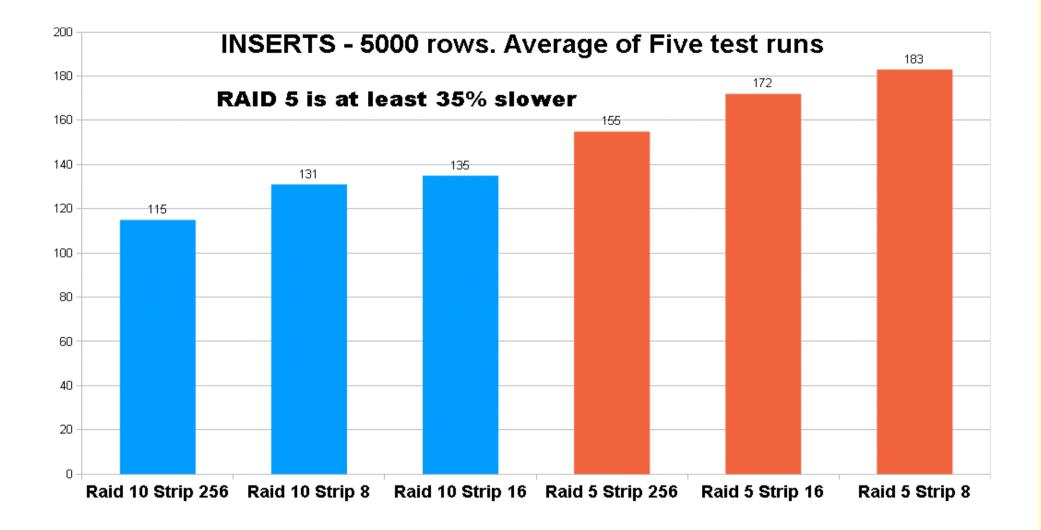


#### **RAID Performance in the real world**

- Case study HP Smart Array 410
- Case study s/w RAID on Linux



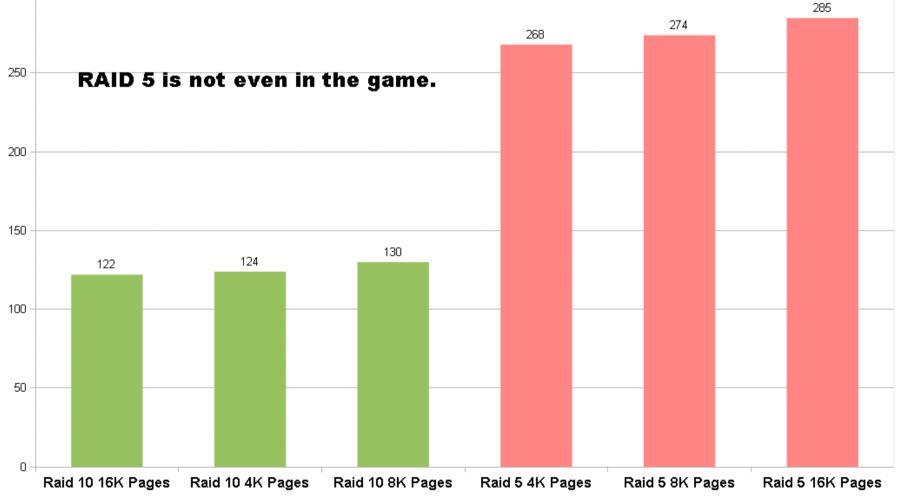
### **INSERTS comparison HW RAID**





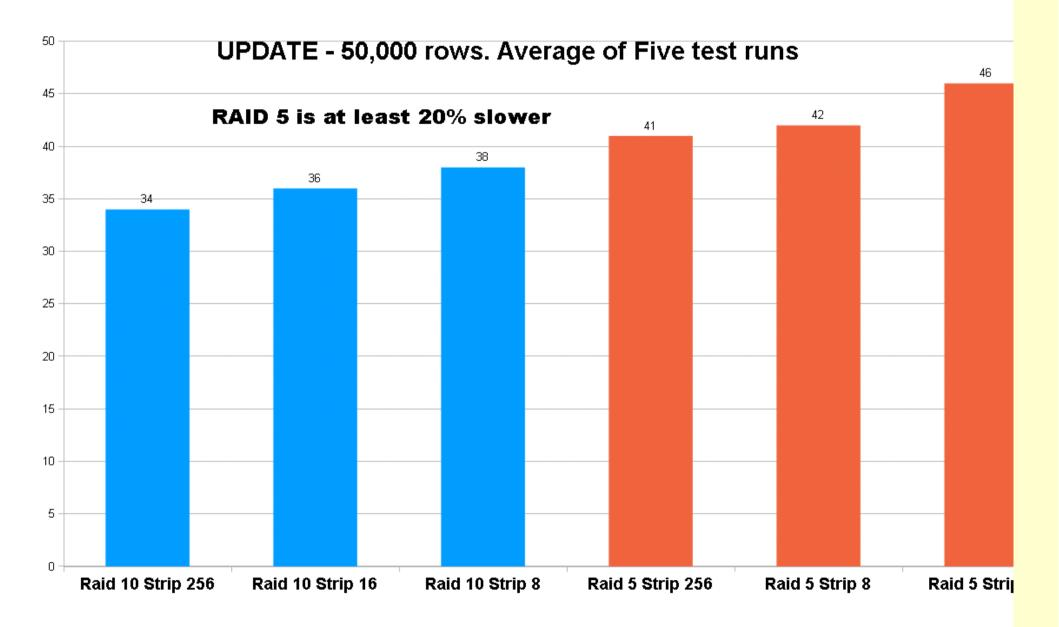
### **INSERTS comparison SW RAID**





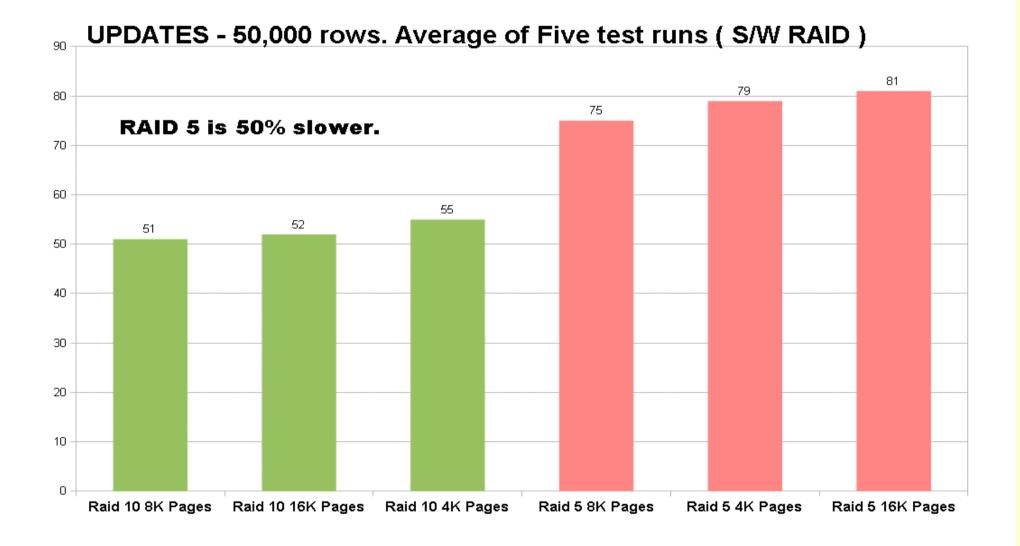


#### **UPDATES comparison HW RAID**



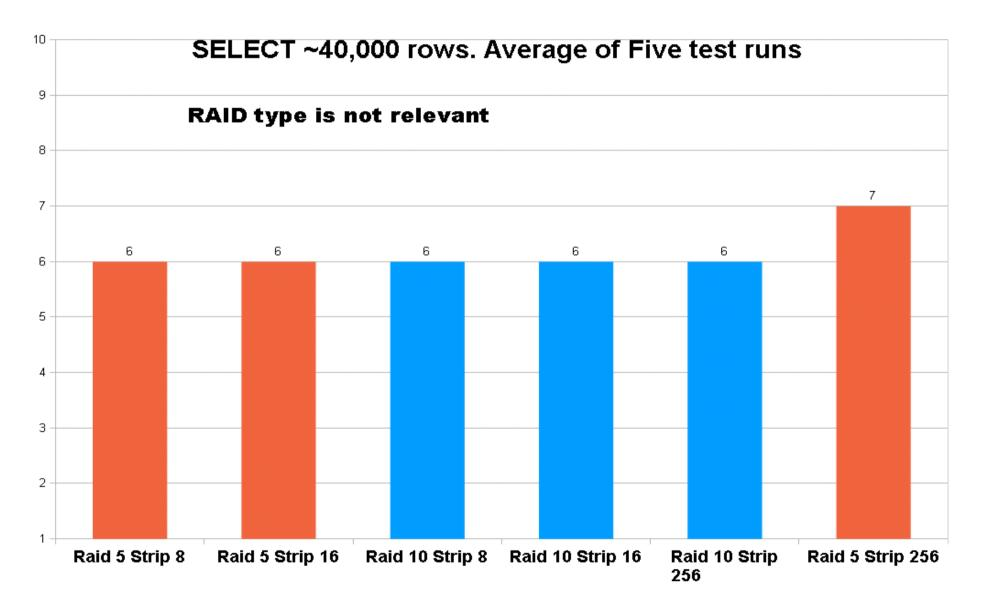


### **UPDATES comparison SW RAID**





### **SELECTS comparison HW RAID**





**SELECTS comparison SW RAID** 

### **Results similar to HW RAID**



# And what about SSD in all this?

- SSD raises the bar IOPS do increase massively.
- Wear Levelling, TRIM, Garbage Collection and Write Amplification pose real problems for database use especially for MLC based flash drives.
- RAID and TRIM don't (yet) work together.
- Not all SSDs are created equal check benchmarks from a reliable h/w test site.
- Don't believe the manufacturers specs.
  Do your own real world tests.
- Smaller drives seem to have poorer performance!
- Price / Capacity ratio is still a hindrance to uptake.
- SS Drives can still fail and when they do, failure is total.



# Conclusion

We've compared parity and mirrored RAID at the fundamental, theoretical level.

We've also looked at some real world examples of RAID.

Although parity RAID can be tweaked it cannot out perform a mirrored RAID implementation of the same spec when deploying a database server.

